

Movicon uses a DP Profibus network to control and gather production data from robotized production and assembling lines for manufacturing automotive engine components of one of the most important car factories in Italy.

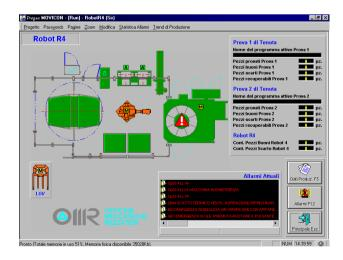
The versatility of the Movicon Scada software demonstrates just how efficient it is in robotized production lines, where overall efficiency control is absolutely crucial in ensuring that right product is produced not only in great quantities but also with tip-top quality at a fast rate. Optimal control of running complex plant systems, where raw materials straight from the foundry are transformed and exit every 40 seconds as bedplates for car engines, complete, tested and ready for assembling. This kind of production line needed to be straightforward and simple to manage, providing the operator with all the information needed in real time to ensure that all the components, involved in the whole production process, are working correctly and efficiently at all times.

This has all been made possible by S.I.R. (Industrial Robotized Systems), along with a world class company from Modena with approved certified research labs, which were commissioned to create engine bedplate production line systems for a new line of motorcars made by one of the most important car companies in the world.

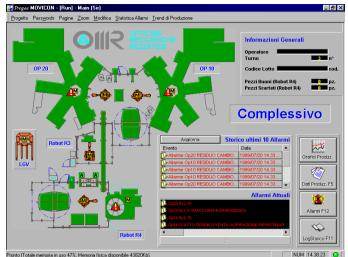
One of the twin production lines has been installed and is now working in the company's plant floor in Brescia, well known for manufacturing mechanical parts for the automotive sector. Its twin will shortly be installed in another factory in Brazil and is due to go into action by the end of this year. Each production line is capable of producing a rate of 90 bedplates an hour in three shifts a day. S.I.R. is a well-established company in Modena, North Italy, specialized in designing and creating highly flexible robot systems applied to anthropomorphic and Cartesian like robots, with the aim to ensure that clients are provided with all the advantages of having a complete 'key in hand' system.

Project Target

Even though the Brazilian plant was not so technically advanced as the Italian one, the centralized supervision system had to be designed in such a way to make both easy and simple to run. Operators needed to be able to get all realtime information from the various production line units ready on hand and centralized into one control room using a pc connected up using standard hi-speed field buses. With all this in mind they chose the Movicon Scada software system, designed by Progea, for its extreme userfriendliness and conformance with the Windows standards. It fit all their needs of being able to totally integrate the supervision system into the car factory business information system with complete client support provided by Progea. The client support was another important factor considering their client had future plans to expand the



A detailed Movicon screen page, where the operator can manage and control the production line and each of its components.



The supervision application and production data analysis designed by SIR.

supervision system to other business production units so that by using just one single information system they could directly connect all production plants in network, including the one in Brazil, to the Mother company in Italy. Movicon's openness and powerfulness was just what they ere looking for. Not only does it have unmatched supervision and control function capabilities it also has an optimal statistical production data analysis feature that no company can do without if they want to optimize the running of their production plants.

The architecture:

The production line has a series of machines and robots run by an independent control PLC and CNC unit. The various machines are used for drilling holes, milling, reaming and tapping the engine bedplates of the motorcars being manufactured.

The bedplates start off as raw material loaded onto the production line from pallets using a LGV (laser guided vehicle). After this a robot enslaves the first machine tool to semi-finish the raw material and a second robot enslaves the second tool machine and so on until the finished product is achieved.

The semifinished product then goes through a sequence of transformation

| Progent MOVICON - [Run] - Allarmi (Sir) Progetto Passwords Pagine Zoom Modifica Statistica Allarmi Tre | nd di Produzione | | | _ 8 |
|--|--|---------------|----------------|---|
| Pagina Allar | | | OF ME RE | FICINE CCANICHE ZZATESI |
| Storico Allarmi Evento | Data | TipoEvento | | Conteggio All. |
| vento 🦆 Anomalia Robot 1 Robot 1 pinza (Pinza non chiusa) | 1999/07/20 14.34.39 | MESSAGGIO ON | _ _ _ | |
| Anomalia Robot 1 Robot 1 pinza (Pinza non chiusa) | 1999/07/20 14:34:39 | MESSAGGIO ON | - | Durata All. |
| Op10 ALL.10-UNITA' IN CAMBIO UTENSILI | 1999/07/20 14.35.00 | MESSAGGIO ON | - | |
| Opto ALL.10-UNITA' IN CAMBIO UTENSILI | 1999/07/20 14:35:05 | MESSAGGIO OFF | - | - <mark>-</mark> |
| VOD10 ALL.15- | 1999/07/20 14:35:07 | MESSAGGIO ON | - | |
| Op10 ALL.15- | 1999/07/20 14:35:10 | MESSAGGIO OFF | - | Principale Esc |
| >Op10 ALL.15- | 1999/07/20 14.35.13 | MESSAGGIO ON | | |
| Op20 ALL.01-MACCHINA IN EMERGENZA | 1999/07/20 14.35.27 | MESSAGGIO ON | - | |
| 0p20 ALL.16- | 1999/07/20 14.35.37 | MESSAGGIO ON | - | LogStorico F11 |
| D 0p20 ALL 16- D 0p20 ALL 16- D 0p30 ALL 15- D 0m5 CATTO TERMICO VENTIL ASPIRAZIONE RIPR D 0m5 CATTO TERMICO VENTIL ASPIRAZIONE RIPR D INCONGRUENZA SEGNALI DA SIR-VENIFICARE CON D SHI EMERGENZA SU 0-E. PREMITARUOTANE IL PA D Alarme 0p20 RESIDUO CAMBIO UTENSILI FAM_ IL D Alarme 0p20 RESIDUO CAMBIO UTENSILI FAM_ IL | APPARECCHIATURA SI ILSANTE E PREMERE RI IN NG.1 JING.1 JING.1 JING.1 | | | F1 - OF 10 F2 - OF 20 F3 - Robot R4 |
| 2 | | | | F4 - Robot R3 |
| nto (Totale memoria in uso 53%, Memoria fisica disponibile 30012Kb). | | | NL | JM 14.43.00 (|

This page is used for managing the production line diagnostics.

where, with other anthropomorific robots and with transfer lines, passes through different control workstations and brushing posts to remove burrs, shavings and trimmings formed and accumulated while being worked on. The finished products are then loaded on to a transport system and sent on to be washed and guality tested at another control station. If the piece passes all the required tests it is then given the stamp of approval and then deposited at the pallet station by another robot. When the pallet is fully loaded it is then sent to the assembly line on laser guided vehicles.

Some of the product line machines carry out tasks independently even though completely integrated in the process cycle through the DP profibus connections of each control device unit. These devices are PLC units belonging to the Simatic S7-314 family while the tool machines are devices controlled by a Siemens MCU. The supervision PC workstation communicates with all the participants, using a Profibus card with DP protocol, managed by the Movicon supervisor.

The application:

This application was mainly designed and aimed at making the production line simple to run and gather all the necessary production data statistics. The operator can now use the supervision project to monitor each single participant of the product line in realtime from just one location. The operator can clearly follow the plant's working status and intervene upon any anomaly occurrence by using the onscreen detailed guidance in order to restore the process back to normal immediately. The screen pages, based on CAD layouts designed by the S.I.R design engineers, clearly illustrate the working status of the production line and all the machines involved with animated graphics, that even the not-so-expert operator can understand, and give an overall picture of the whole productive situation at various detailed levels. Just a few clicks on the area of interest allows the operator to analyse the functional. diagnostics and production data of each unit. The diagnostics and analysing system can also display and centralize alarms and messages, sent by each single unit, with details on the problem verified along with solutions to guide the operator to remedy the cause without comprising.

Accurate diagnostics allow production downtimes to be prevented or reduced, permitting production process restoration from the most common anomaly by using the online guide without reverting needing to manual intervention by maintenance technicians. Great focus was put on preventing situations leading to downtimes. The historical recording on database of all the events and anomalies provide maintenance technicians with all the tools needed for analysing event statistics.

A Movicon software module permits reports to be created on events and production line machine downtimes, which supply the following information displayed on screen and/or in printouts:

- Most frequent alarms analysis with graphs.
- Longest alarm durations analysis
- Longest alarm duration totals analysis

- Longest alarm duration averages analysis
- Standard deviation analysis of the longest alarm durations

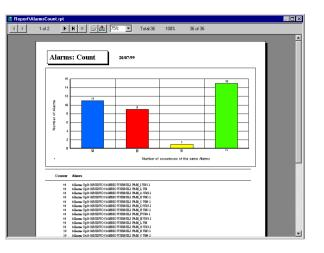
The statistic calculations executed by the supervisor allow operators to verify alarm frequencies or persistence of alarm causes enabling them to carry out a preventive analysis on which maintenance intervention plan can be put into action to stop these events from causing further undesired machine downtimes.

By using a series of working data the preventive maintenance management allows maintenance staff to be automatically informed about intervention type needed with guided detailed plans based on each one of production line machines' working hours or cycle.

This all adds to increasing product line efficiency, guaranteeing continuous high production levels, improving internal resource management by planning the product line interventions needed which would otherwise cause production downtimes.

| 🚰 Progea MOVICON - [Run] - Report (Sir) | | _ <u>_</u> |
|---|--|---|
| <u>P</u> rogetto Pass <u>w</u> ords Pagine <u>Z</u> oom <u>M</u> odifica | Statistica Allarmi Irend di Produzione | |
| Dati di | Produzione | OTTO MECCANICHE REZZATESI |
| Vecchia OP 10 Uttimo Tempo Ciclo 0 sec Cont, Produz, Resettabile 1 p.z. Cont, Produz, Resettabile 0 sec Cont, Produz, Resettabile 0 p.z. Vecchia OP 20 0 0 sec Cont, Produz, Resettabile 0 p.z. Prova 1 di Tenuta 0 p.z. Nome del programma attivo Prova 1 0 p.z. Pezzi provati Prova 1 0 p.z. Pezzi recuprabili Prova 1 0 p.z. Prozy 2 di Zi Tenuta 0 p.z. Nome del programma attivo Prova 2 0 p.z. Prozzi decui Prova 1 0 p.z. Prova 2 di Zi Tenuta 0 p.z. Pezzi proveti Prova 2 0 p.z. | Cont. Pe | Turno Image: Provide the second |
| Cancel | | NUM 14.41.32 |

This page reports production data in realtime. The operator can use this page to get statistical production analysis by specifying the required information. Movicon creates statistic reports and production chart graphics.



Print preview of and statistical analysis on production standstill alarms and events.

Production Analysis

In addition to supervising, the data acquisition system, based on Profibus fieldbus, allows you to acquire all production data from each production line participant.

Movicon records data in standard database format (timed or on event according to statistical needs), using the powerful Data Logger and ODBC (Open Database Connectivity). The data needed from the client to get a complete statistical production analysis of each single machine have been provided for:

- Produced bedplate partials and totals
- Produced good bedplate partials and totals
- Product reject partials and totals
- Bedplate type
- Batch code
- Operator Name
- Production shift type

In addition to this, production managers can obtain theoretical optimized production data in order to carry out an analysis on effective variances in respect to theoretical averages.

In addition to the standard statistical reports, quality control operators can use a vast range of functions on screen to display and view current production statuses, and to display or print statistical data based on the type of analysis they are carrying out. Furthermore, the

operator can set the standards for the research type they wish to use in examining productivity and pick the graph types they wish to use for displaying the necessary production data accurately. Each machine can be analysed according to shift, date, batch, and item type by selecting one or more of the different analysis standard types. Movicon projects allow access to historical data using the integrated system functions by using Basic Scripts (Visual Basic for Applications language), which allow the operator to analyse historical data by extracting data according to the analysis standard chosen. Using SQL (Structured Query Language) permits data access for extracting the data needed for managing reports.

Movicon has proved itself to be what it declared to be, the best for creating innovative control solutions quicker then ever at a lower than ever cost, by simply applying just the all-in-one control system for both supervision and statistical analysis. System integration into any business information network allows control decentralization at factory floor level without losing control at a The results gained from using the extreme simplicity of the analysis management with a few simple commands, to generate statistic reports automatically with comprehensible graphs highlighting production behavior and variations in realtime, are immediate. The user can then act promptly to remedy any problems arisen without having to revert elsewhere or wait for data arriving from other systems to be processed.

Data is in standard format (SQL Server as default) and therefore can be made available to all users working from any control station connected in network to the business information system.

Conclusion

planning level where integrated information can be shared in realtime. The TCP/IP management of network connections was a strong pointer into why this application was chosen and meant that the Italian and Brazilian production lines could be connected in a network providing the business management the necessary tools to use Internet through the Movicon system's Web Client technology.